

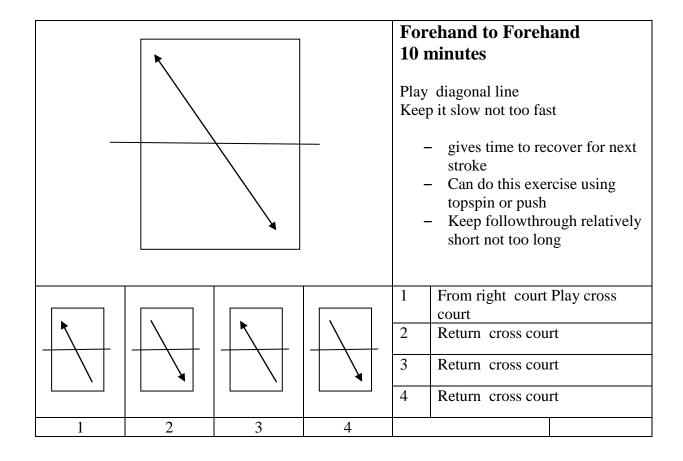
# BTTAD COACHING NEWSLETTER SEPTEMBER 2011

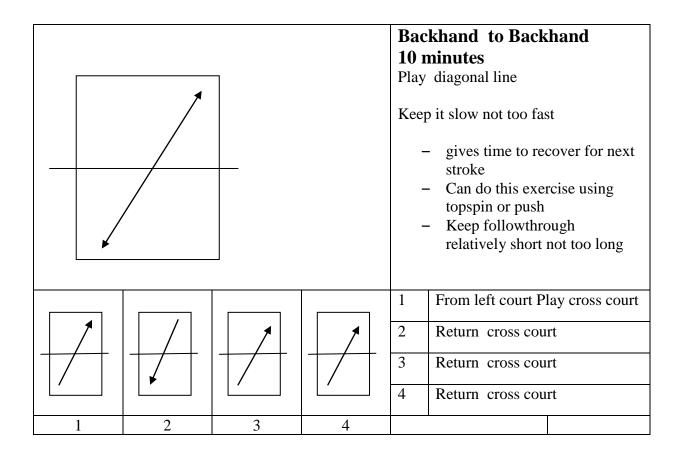
## **Table Tennis Exercises - Regular**

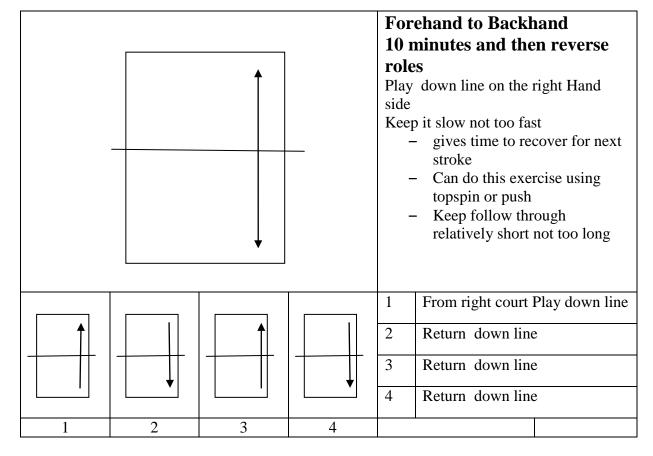
The following are good exercises to start beginners in disability table tennis. You will notice that they are similar to able bodied players. The important thing to remember when coaching players with a disability is not to get carried away with topspin play. Players need time to recover and going too fast or with too much spin makes this difficult. Also, players will not be able to move their body position quickly if at all so positioning and placement are very important Iin disability table tennis..

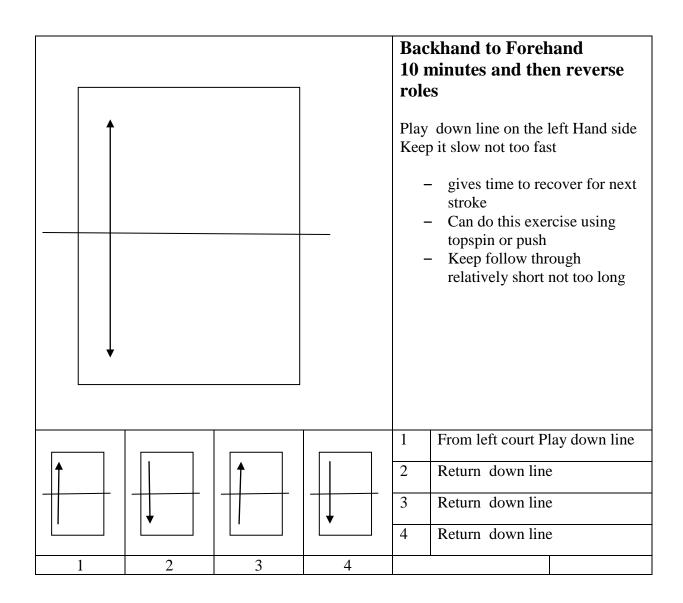
All these exercises can be done using push or topspin and to begin with should be regular – this means that the players know where the ball should go and are working together to keep the rally continuous - the feeder plays to a set pattern, each stroke and placement known in advance as given below.

Irregular practice the feeder plays more randomly with a set order so the feeder has a selection of options to play the next stoke. The opponent therefore has to practise recovering and does not get into a mindless routine. This sort of practice is very important for the development of the players as it is more realistic to match play and the players learn to recover and read the ball. The players learn to watch the ball more closely and can react to the changing play far more readily – as in a match. Play should start with REGULAR practice but move onto irregular practice very quickly The key factor is to keep the rally relatively slow to begin with so that the players learn to recover and keep their focus.

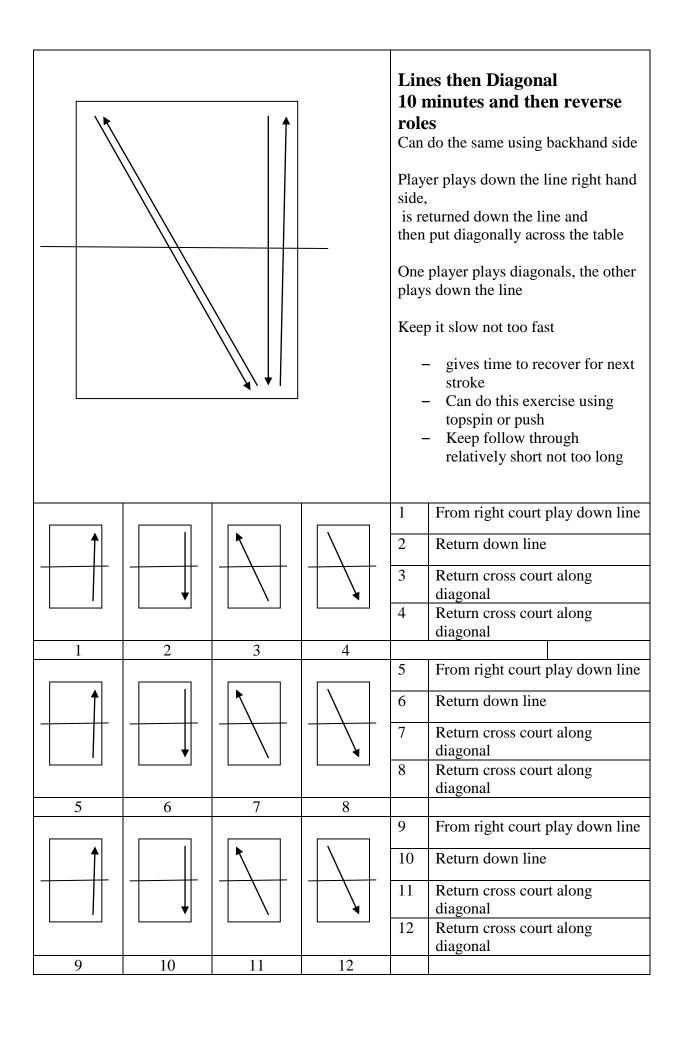


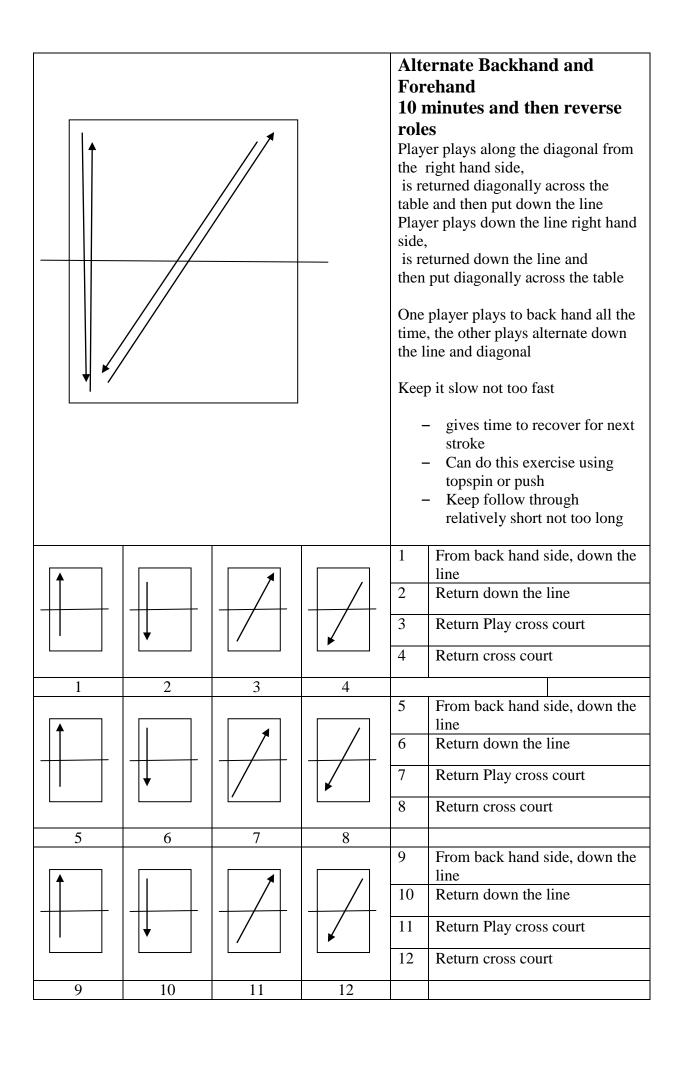


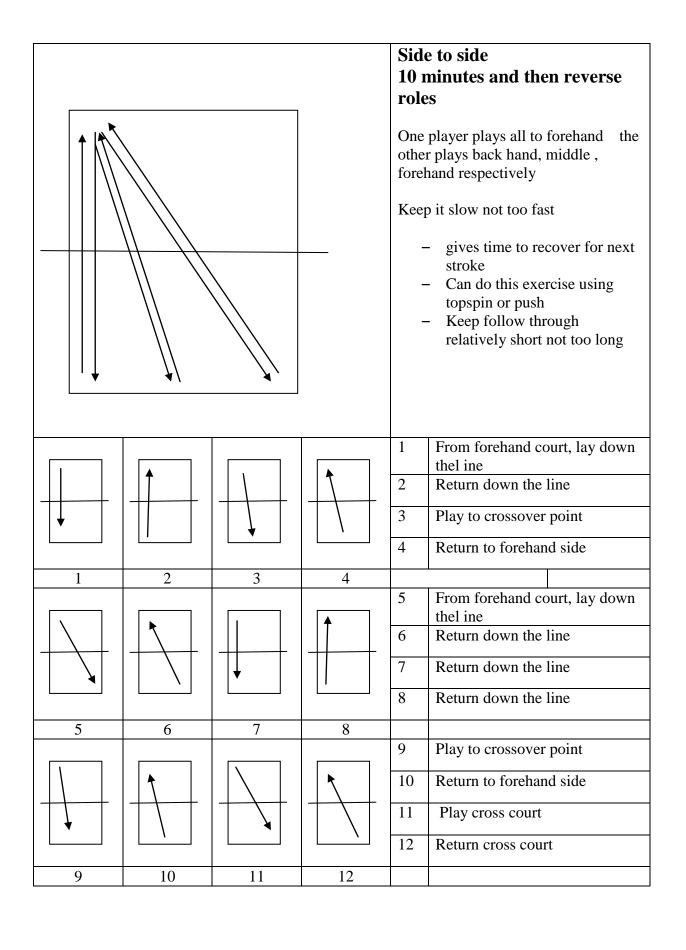


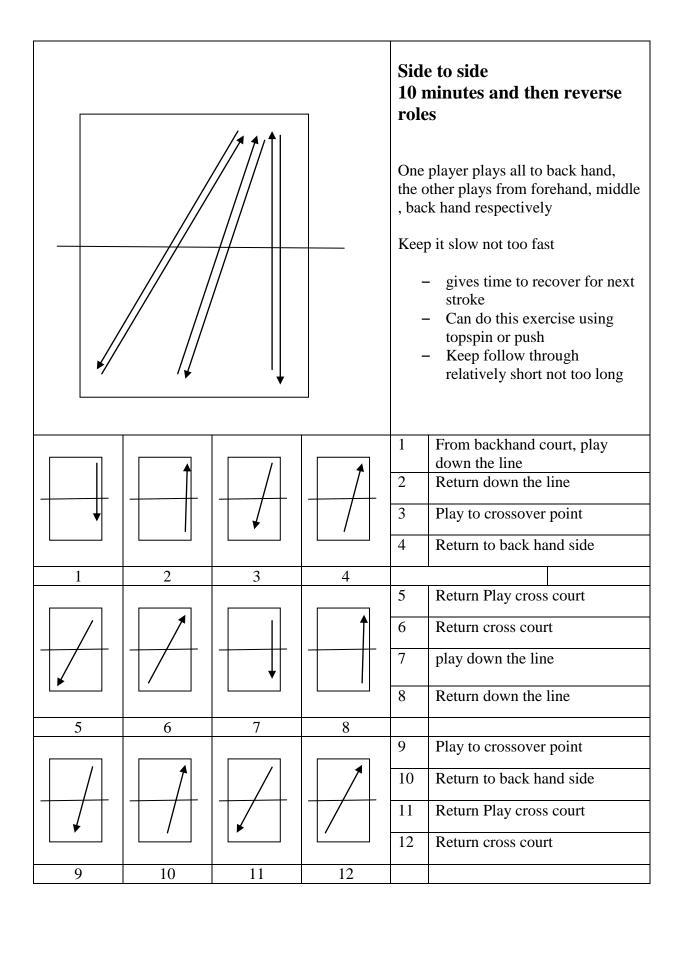


## **Lines and Diagonals** 10 minutes and then reverse roles One player plays diagonals, the other plays down the line Reverse roles after 10 minutes Keep it slow not too fast gives time to recover for next stroke Can do this exercise using topspin or push Keep follow through relatively short not too long From right court Play down line 1 2 Return cross court 3 Return down line 4 Return cross court 3 4 Return down line 5 6 Return cross court 7 Return down line 8 Return cross court 5 8 6 7 return down line Return cross court 10 Return down line 11 12 Return cross court 9 10 11 12









# Five things to introduce into your training

Here is an interesting training technique which you may find of help to your improvement. Ask your players to come up with 5 things which they think will improve either their game or them as an elite athlete.

#### Here are some ideas.

- 1. When you are practicing, spend some time on improving your services.
- 2. Learn a new service and start using it in your matches.
- 3. Work out game plans for opponents that you know that you are going to play think how you can **pit your strengths against someone's weaknesses.**
- 4 Find which drinks help you to play better in matches. Fizzy drinks are not recommended.
- 5. Look at the play of other players. Try to identify at least one weakness in their game and make a record of it for future reference.

Make your own list of 5.

#### **Self Belief**

Article adapted from Peter Thompson of Nightingale Conant

A lack of Self Belief can often be the limiting factor in your life - the one thing that holds you back. Some people may have lots already but they could have even more". It is important that you do not confuse self belief with arrogance. Self Belief is not arrogance.

Arrogance is foolhardiness, arrogance is people who clearly don't know what they're doing but believe that they do and surround themselves with people who tell them that they know what they're doing. However, Self-belief comes from within. It doesn't have to be a 'look at me' self-belief, it can be a very quiet, measured, controlled self-belief.

Working on your self-belief is very beneficial. If you grow your self-belief then you exude an energy, a quiet charisma that you trust yourself. When you believe in yourself, other people believe in you too.

#### To develop self-belief?

self-belief increases. It's almost like a mathematical equation. Reduce your fear of failure and your self-belief goes up. How do you reduce your fear of failure? Don't get so uptight about failing more often. Know that not everything is going to Take the example of riding a work out. bike. At first, you keep off the bike but you keep getting back on. You are not scared of getting back on the bike just in case you fall off again. After you've fallen off that bike half a dozen times you don't care any more. When you don't care any more that's when the self-belief goes up. So that's a selfbelief/fear of failure equation. It's succinct and it makes a lot of sense. So fail more often and you'll get used to it and your selfbelief will go up. Of course there is one additional thing that needs to happen when you do fail. That is to learn from it...

When you reduce your fear of failure your

Over the weeks and months to come, when a failure happens as it probably will, then really take the time to discover the insights that can be gained from that failure. They may be well buried and will need digging out, but the effort is well worthwhile. In every failure lies the seeds of your future success!

There's nothing wrong with getting things wrong. It's not life or death really is it?

#### **Coaching Thought**

Move out of your comfort zone when training.

If you want to improve and progress, you need to extend yourself when training. For each training session, have an objective. Make sure that your objective is challenging and makes you work that bit harder to achieve it. If you can do it easily, then you are not improving but just staying still. You need to move out of your comfort zone and extend yourself if you want to improve. It is like getting fit. Take push-ups as an example. At first you may be only able to do 5 push-ups. After a while that becomes easy and you need to go for 10 in order for 10 to become easy and so on. It could be

that you are weak playing balls wide of your forehand. So you have to create situations in which you are playing those sort of balls. Then you will begin to improve as you find out how you can cope. At first, it might just be getting them back. Then, playing a better stroke. You may then start to play aggressively in this situation and put pressure on your opponent. Each time you must move out of your comfort zone in order that your comfort zone expands.

#### 5 D's for Success

DETERMINATION
DEDICATION
DESIRE
DILIGENCE
And DISPLAY all four above

#### Strange but true!

Don't ignore this just because it looks weird. Believe it or not, you can read it.

I cdnuolt blveiee taht 1 cluod aulacity uesdnatnrd waht 1 was rdanieg. The phaonnineal pweor of the hmuan mnid. According to rsheearch at Cmabrigde Uinervitisy, it deosn't mttaer inwaht oredr the liteers in a wrod are, the offly iprinoatnt tihng if taht the ffist and lsat liteer be in the rghit pclae. The rset can be a taotl mses and you can sifil raed it wouthit a porbelm.

Tihs is bouseae the huamn mnid deos not raed ervey Iteter by istlef, but the wrod as a wlohe. Amzanig huh? Yaeh and 1 awlyas thought slpeling was ipmorantt.

It's amazing what the human brain can do! Many people with a disability have had to overcome great problems so they know the power of the mind. This might help to remind you of that.

#### **Tactical advice**

The best advice I ever heard on giving advice in the corner was from Nicky Jarvis at a coaching course a long time ago. When asked what advice he wanted to hear in the match interval from the coach, his answer was simple -- how am I winning points, how am I losing points.

How am I winning points, how am I losing points. The coach and player need to be aware of the pattern of play resulting in both. Consider the type of spin, the speed, the placement, the combination of shots leading up to the actual win or loss of the point. All may be relevant to the actual outcome of the point re win or loss.

By identifying the pattern, you can become more alert to what is actually causing the loss or gain of the point If losing, then something must be changed. To continue to do the same will result in the same losing outcome. All that might be needed is to change the spin or speed when placing the ball at a particular position or it may be changing the placement of the ball.

If winning, then keep the pressure on by doing more of that .

Produced by
Peter Taylor, Chairman BTTAD
with the help of
Gorazd Vecko BTTAD Performance
Manager